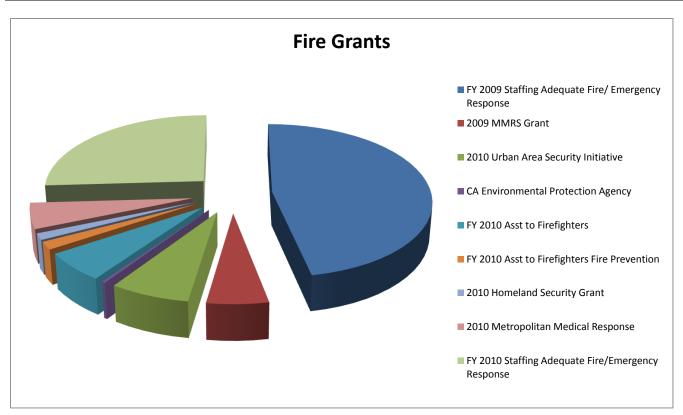
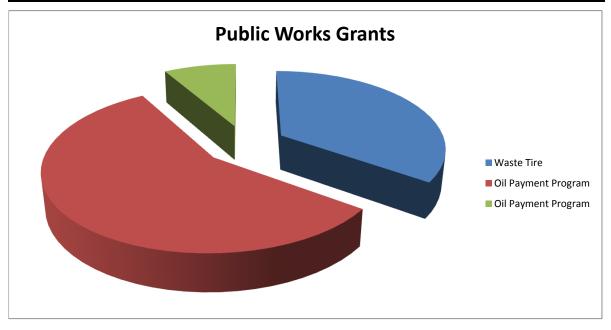
**DEPARTMENT: FIRE** 

GRANT DEPT #	DEPARTMENT		RANT ATCH			ı	TOTAL FUNDING
818 842	FY 2009 Staffing for Adequate Fire & Emergency Response 2009 MMRS Grant	\$		\$	2,769,606 321,831	\$	2,769,606 321,831
875	2010 Urban Area Security Initiative	\$	-	\$	418,000	\$	418,000
Proposed	CA Environmental Protection Agency	\$	-	\$	20,000	\$	20,000
Proposed	FY 2010 Asst. to Firefighters	T	BD	\$	351,350	\$	351,350
Proposed	FY 2010 Asst. to Firefighters Fire Prevention and Safety Grants	\$	19,292	\$	77,171	\$	96,463
Proposed	2010 Homeland Security Grant	\$	-	\$	79,845	\$	79,845
Proposed	2010 Metropolitan Medical Response	\$	-	\$	317,419	\$	317,419
Proposed	FY 2010 Staffing for Adequate Fire and Emergency Response	T	BD	<b>\$</b>	1,530,904	\$	1,530,904
	TOTAL	\$ 1	9,292	\$	5,886,126	\$	5,905,418



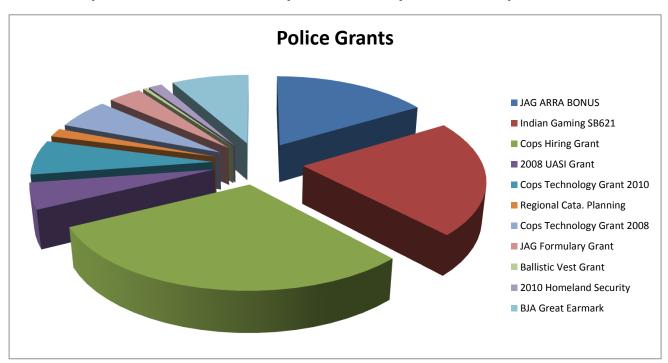
### **DEPARTMENT: PUBLIC WORKS**

GRANT DEPT #	DEPARTMENT	GRANT REVENUE			TOTAL FUNDING
528	Waste Tire Enforcement	\$	34,808	\$	34,808
Proposed	Oil Payment Program	\$	56,772	\$	56,772
Proposed	Oil Payment Program	\$	8,336	\$	8,336
	TOTAL	\$	99,916	\$	99,916



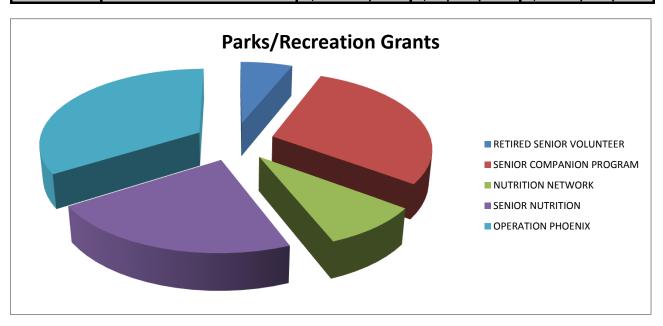
**DEPARTMENT: POLICE** 

GRANT DEPT #	DEPARTMENT	GRANT GRANT MATCH REVENUE			TOTAL FUNDING		
810 776 808 881 825 889 842 Proposed Proposed Proposed Proposed	JAG ARRA Bonus Grant Indian Gaming SB621 COPS Hiring Grant 2008 UASI Grant COPS Technology Grant 10 Regional Cata. Planning COPS Technology Grant 08 JAG Formulary Grant Ballistic Vest Grant 2010 Homeland Security BJA Great Earmark	\$ \$ \$ \$ \$ \$ \$ \$ \$ \$ \$ \$ \$ \$ \$	-	\$ \$ \$ \$ \$ \$ \$ \$ \$ \$ \$ \$ \$ \$ \$ \$ \$ \$ \$	1,005,287 1,328,204 1,826,672 300,000 400,000 100,000 350,738 215,264 26,332 88,736 500,000	<del>\$ \$ \$ \$ \$ \$ \$ \$ \$ \$ \$ \$</del>	1,005,287 1,328,204 1,826,672 300,000 400,000 100,000 350,738 215,264 26,332 88,736 500,000
	TOTAL	\$	-	\$	6,141,233	\$	6,141,233



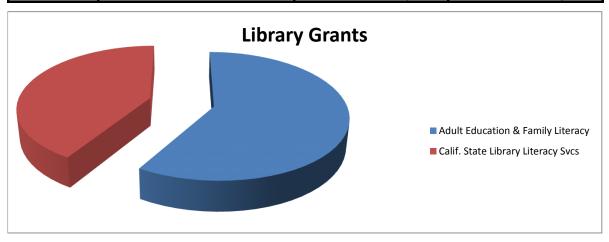
### **DEPARTMENT: PARK AND RECREATION**

GRANT DEPT #	DEPARTMENT		GRANT MATCH				GRANT REVENUE		TOTAL FUNDING
503 509 513 576 814	Retired Senior Volunteer Senior Companion Senior Nutrition Nutrition Network Operation Phoenix	\$ \$ \$ \$	42,700 42,700 - -	<del>\$\$ \$\$ \$\$ \$\$</del>	29,137 299,779 259,462 103,420 400,000	<del>\$ \$ \$ \$ \$</del>	71,837 342,479 259,462 103,420 400,000		
	TOTAL	\$	85,400	\$	1,091,798	\$	1,177,198		



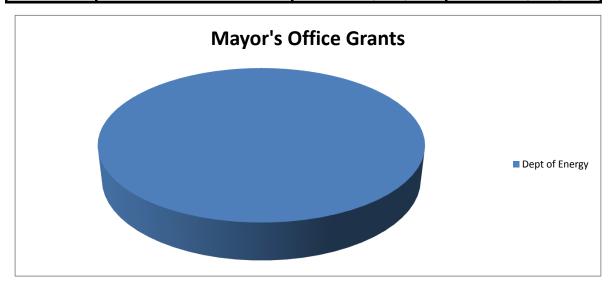
**DEPARTMENT: LIBRARY** 

GRANT DEPT #	DEPARTMENT	GRANT REVENUE	TOTAL FUNDING
520	Adult Education & Family Literacy	\$ 103,732	\$ 103,732
532	Calif. State Library Literacy Services	\$ 73,171	\$ 73,171
	TOTAL	\$ 176,903	\$ 176,903



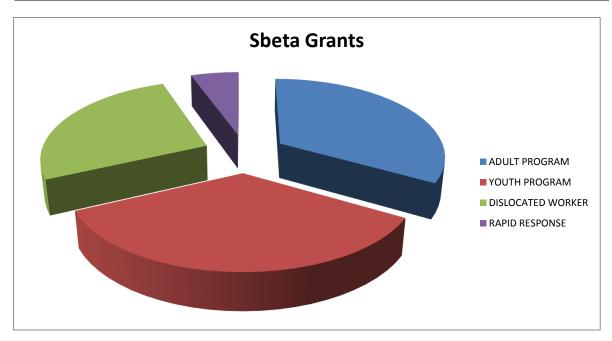
**DEPARTMENT: MAYOR** 

GRANT DEPT #	DEPARTMENT	GRANT REVENUE		TOTAL FUNDING
887	Department of Energy	\$ \$ 1,954,600		1,954,600
	TOTAL	\$ 1,954,600	\$	1,954,600



**DEPARTMENT: SBETA** 

GRANT DEPT #	DEPARTMENT	GRANT REVENUE	TOTAL FUNDING
960	ADULT PROGRAM	\$ 934,299	\$ 934,299
960	YOUTH PROGRAM	\$ 979,265	\$ 979,265
960	DISLOCATED WORKER	\$ 743,268	\$ 743,268
960	RAPID RESPONSE	\$ 154,408	\$ 154,408
	TOTAL	\$ 2,811,240	\$ 2,811,240



### **CITY WIDE FUNDING ALLOCATIONS**

DEPARTMENT	CITY CONTRIBUTION		GRANT REVENUE	TOTAL FUNDING		
FIRE LIBRARY MAYOR PARK/RECREATION POLICE PUBLIC WORKS SBETA	\$ 19,29 \$ \$ \$ \$ 85,40 \$ \$	- \$ - \$	5,886,126.00 176,903.00 1,954,600.00 1,091,798.00 6,141,233.00 99,916.00 2,811,240.00	<del>\$</del> \$ \$ \$ \$ \$	5,905,418.00 176,903.00 1,954,600.00 1,177,198.00 6,141,233.00 99,916.00 2,811,240.00	
TOTAL	\$ 104,692	2.00 \$	18,161,816.00	\$	18,266,508.00	

